17th Annual Banking & Insurance CEO Conference 2012

Sławomir S. Sikora CEO

London, 24-25 September 2012



Executive summary

Poland:

- the biggest and most stable economy in the region (nominal 2011 GDP: PLN 1,525 B, 50% of CEE GDP)
- slowdown, but likely not a recession (GDP change in 2012F: 2.4%; in 2013F: 2.2%)

Banking sector:

- moderate growth in 1H 2012 (revenue +7% YoY, net income +3% YoY)
- signs of slowdown in 2Q 2012 (net income -7% YoY, unsecured lending -3% YoY, mortgage loans sales -25% YoY, negative margins on retail time deposits, equity turnover on WSE -35% YoY)
- 2012 results under pressure (growth of cost of credit driven by construction sector problems and consumer loans, expected decrease of nominal interest rates by 100 bp within 1 year)

Citi Handlowy:

- top 5 bank in Poland
 6% market share in terms of net profit
- strong capital and liquidity positions
 CAR 18.3% tier 1 only, loans/deposits 77%
- high efficiency ROTE 18.7%, ROA 2.2%, C/I 55%
- leading corporate & commercial bank #1 in FX, custody services and brokerage servicing 75 out of 100 top-tier local companies
- leader in credit cards
 23% market share in transaction volumes
 19% market share in credit cards' loans
- commitment to community financial education, national heritage, environment protection

BANK HANDLOWY W WARSZAWIE SA

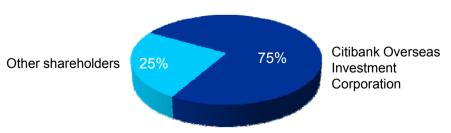
The oldest operating commercial bank in Poland with strong <u>local</u> relationships and well placed <u>local</u> network



One of the world's largest financial institution with <u>global</u> clients, <u>global</u> products and global network



Shareholding structure





Citi Handlowy strategic directions for 2012-2015

CORE STRENGTHS

- Strong capital base and high liquidity (meeting Basel III requirements)
- Leading position in FX, Cash Mgmt, securities & custody services, brokerage and cards
- Access to Citi global network, product expertise and global clients
- Quality and Innovation culture
- Centralized and high-quality operations
- Talented and well-qualified employees

KEY FOCUS AREAS

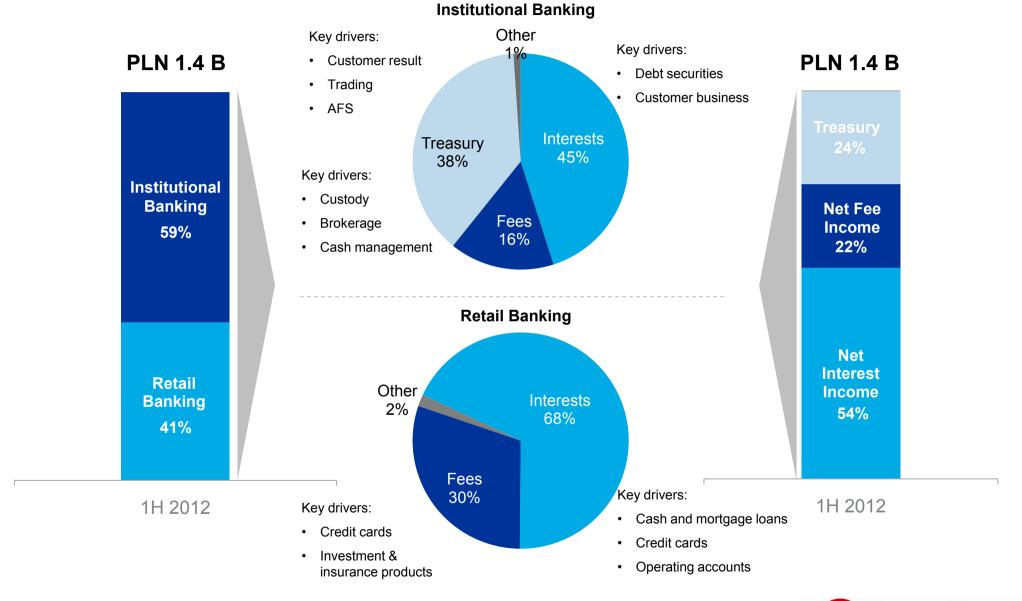
- Intensified efforts aimed at increasing efficiency both in retail and corporate segment
- Concentration on largest cities (G9) branch network realignment
- Focus on affluent and emerging affluent customers
- Credit cards and operating accounts as key focus products
- Emerging Market Champions (in Poland and abroad)
- New clients acquisition within SME segment

ASPIRATIONS

- #1 in Cards, global subsidiaries, FX, securities & custody services
- Top 3 in servicing largest Polish Corporates, Cash Management and Trade
- NPS >30% in leading products and clients segments
- Top 5 bank in Poland in terms of EBIT
- Operating Efficiency: C/I ~50%
- Assets Profitability (ROA): Top 3 bank in Poland

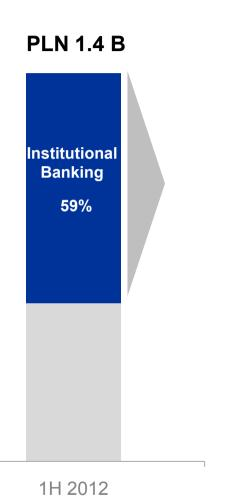


Diversified revenue stream





Diversified revenue stream - key drivers in Institutional Banking



Local Corporates

Servicing 75 out of Top 100 companies in Poland

Global Subsidiaries

Access to Citi global network, products, relationships and expertise

Local Commercial

Focus on operating accounts and clients acquistion

PRODUCTS

Transaction Services

- Cash
- Trade
- Custody

Markets

- FX & Derivatives
- Debt Securities
- Equities

Investment Banking

- M&A advisory
- ECM

#1 in Custody services

44% market share

#1 in Equities turnover

11% market share

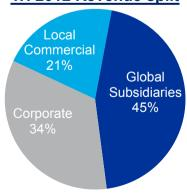


citi handlowy

IPO of GPW

CIFE DA PAPIEROUV
WARTOSCIOWYCH
W WARTOSCIOWYCH
W WARTOSCIOWYCH
W WARTOSCIOWYCH
W WARTOSCIOWYCH

1H 2012 Revenue split



#1 in Customer FX

2012 Euromoney ranking

Debt securities

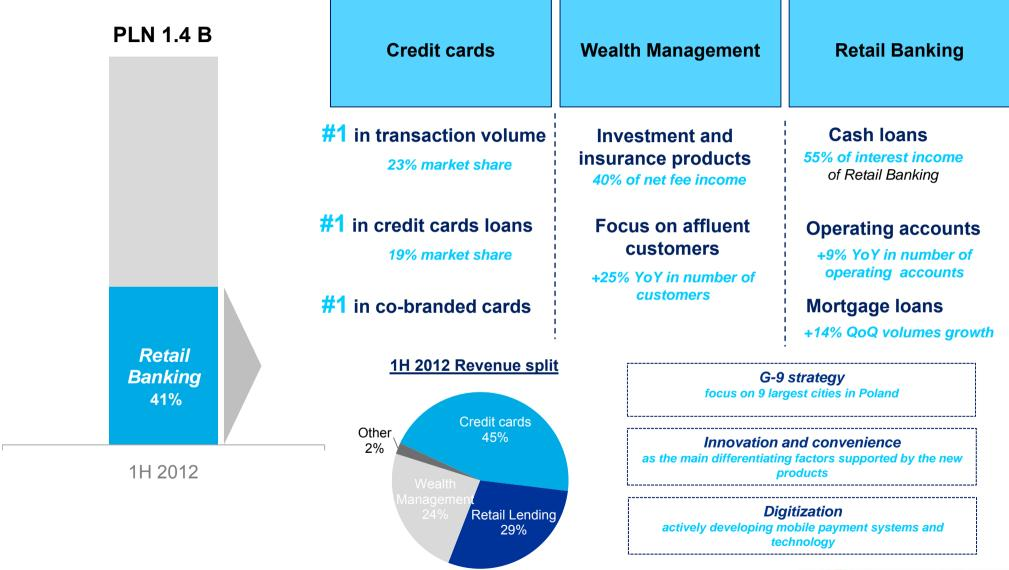
Polish government bonds and Central Bank bills





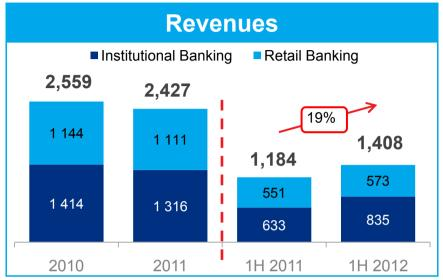


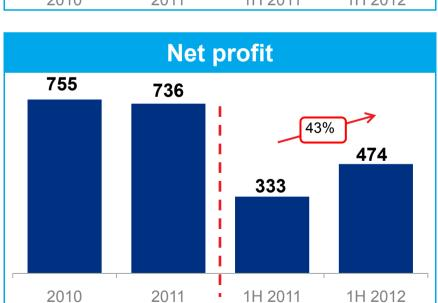
Diversified revenue stream – key drivers in Retail Banking

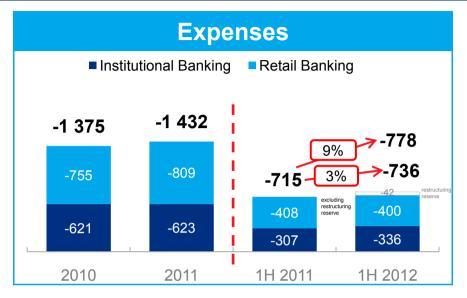




Citi Handlowy – financial results (PLN MM)



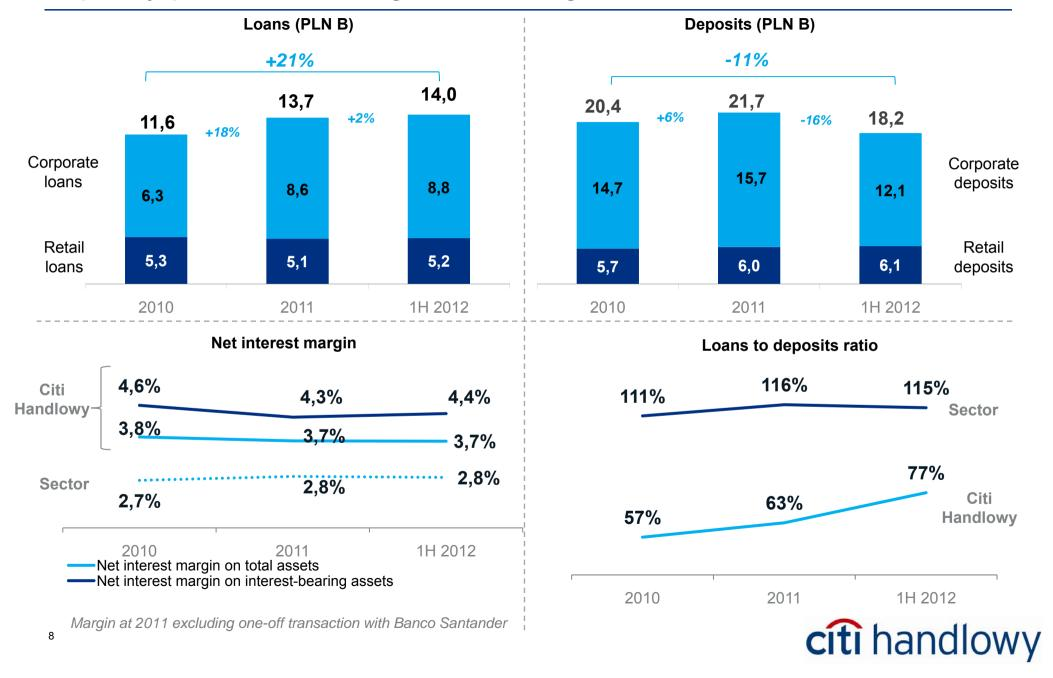




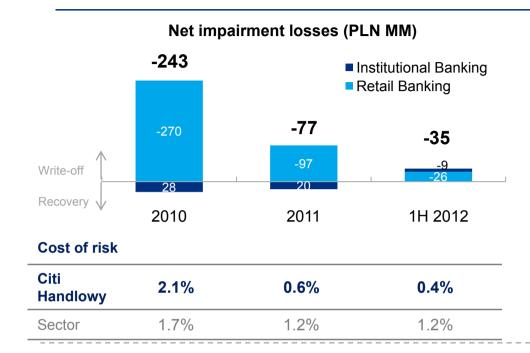


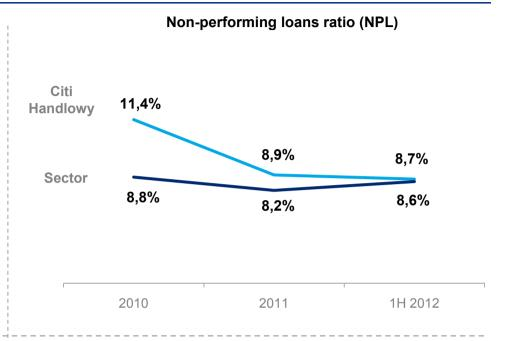


Liquidity position allowing for assets growth

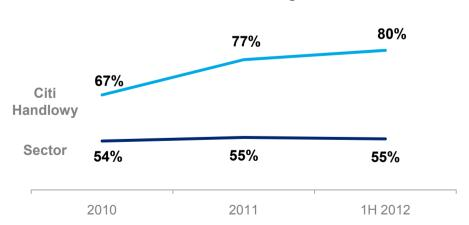


Cost of risk





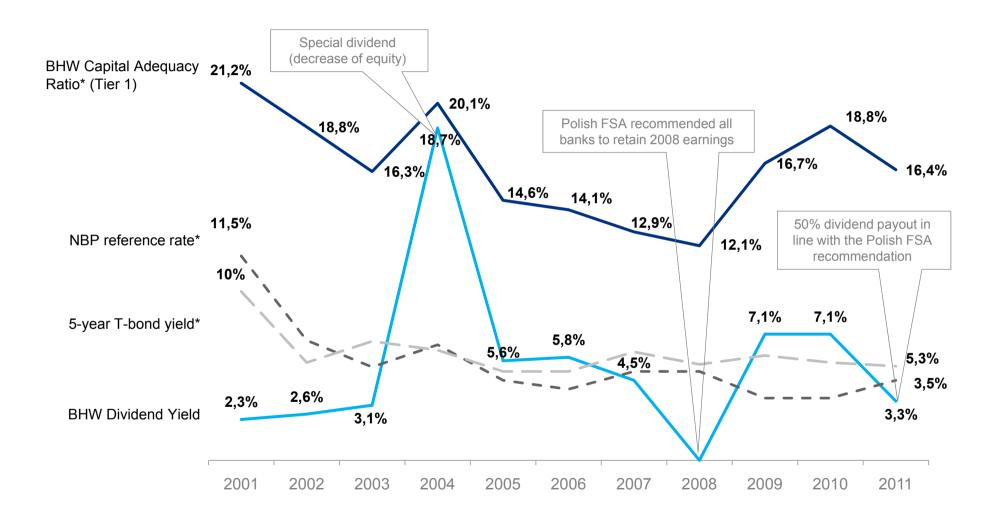
Provision coverage ratio



- Improvement of quality of retail loans portfolio reflecting changes in credit policies made in the previous years
- Continuous improvement of NPL ratio
- Provision coverage at a high level of 80%



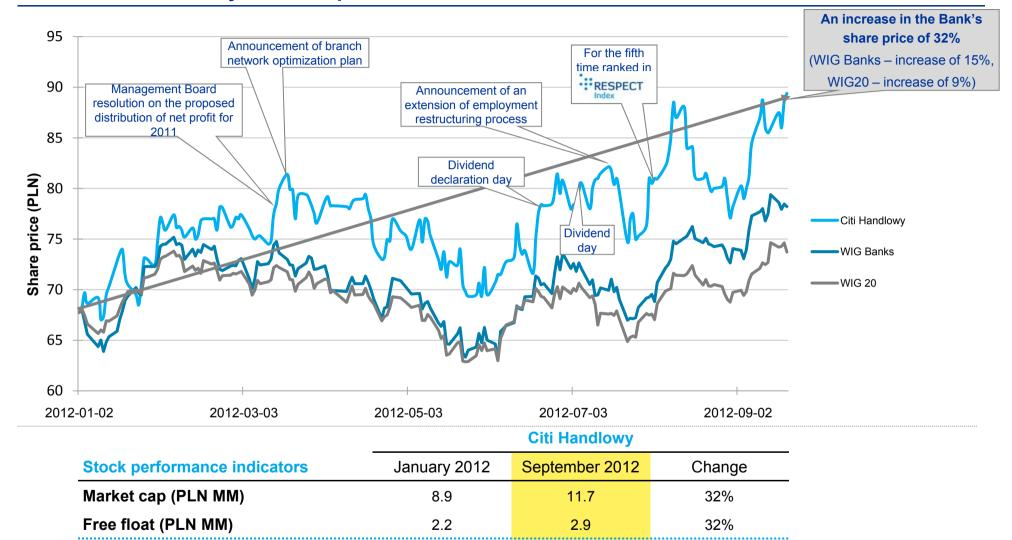
Strong capital base



*End of year values



Citi Handlowy stock performance in 2012



13.3

1.7

6%

21%

12.5

1.4



P/E

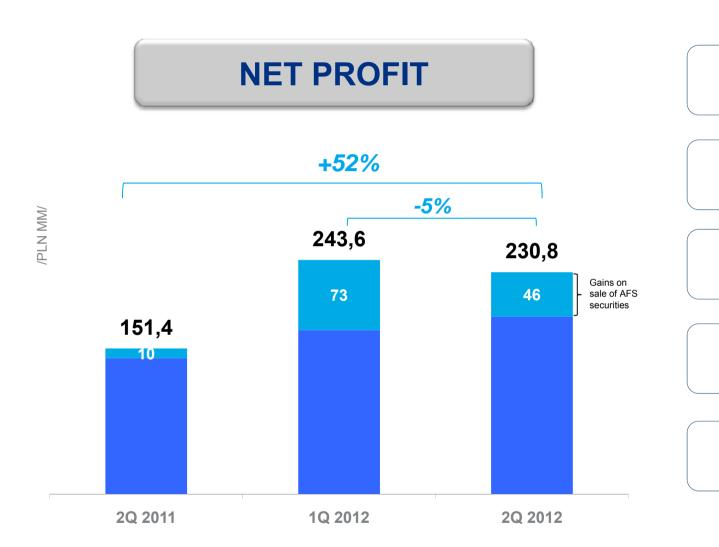
P/BV

Appendix

2Q 2012 results



Another quarter of solid net profit





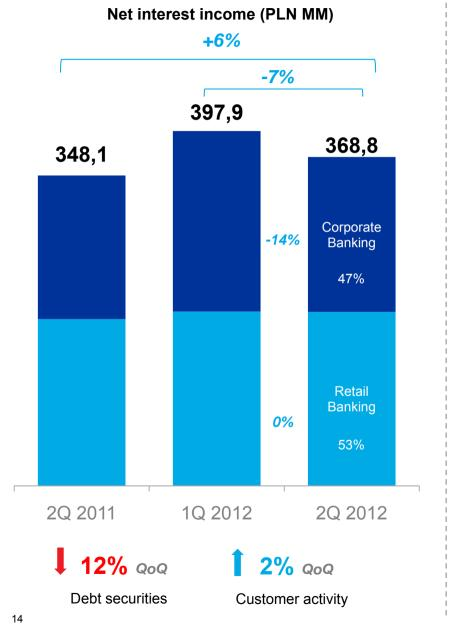


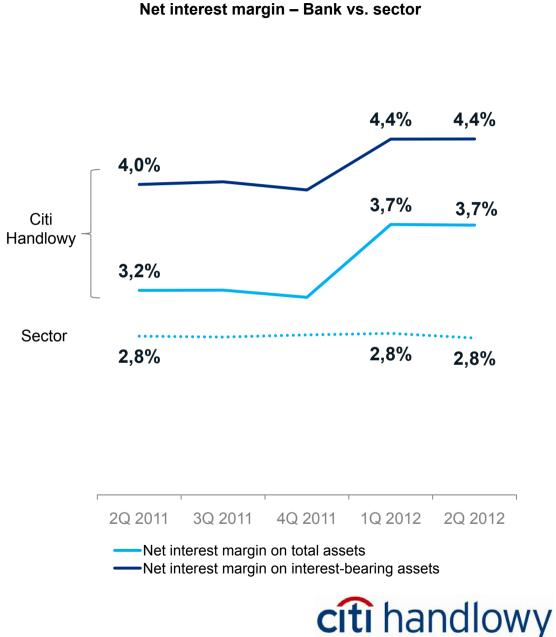




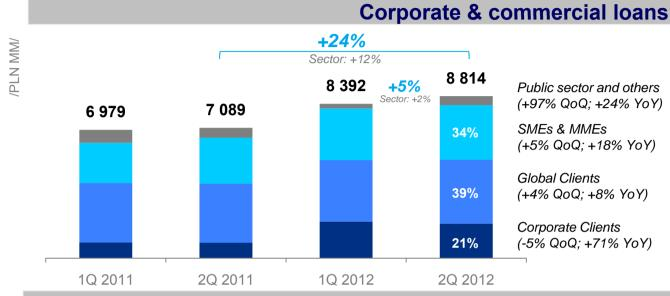


Net interest income



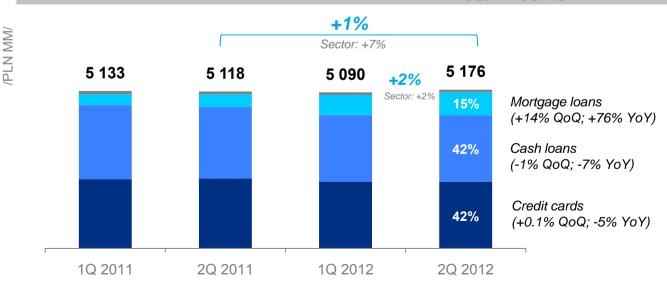


Corporate, commercial & retail loans



- Double-digit annual growth of total loans volume (24% YoY vs.12% YoY in sector)
- An increase of loans volume in 2Q 2012 after a decline in 1Q 2012

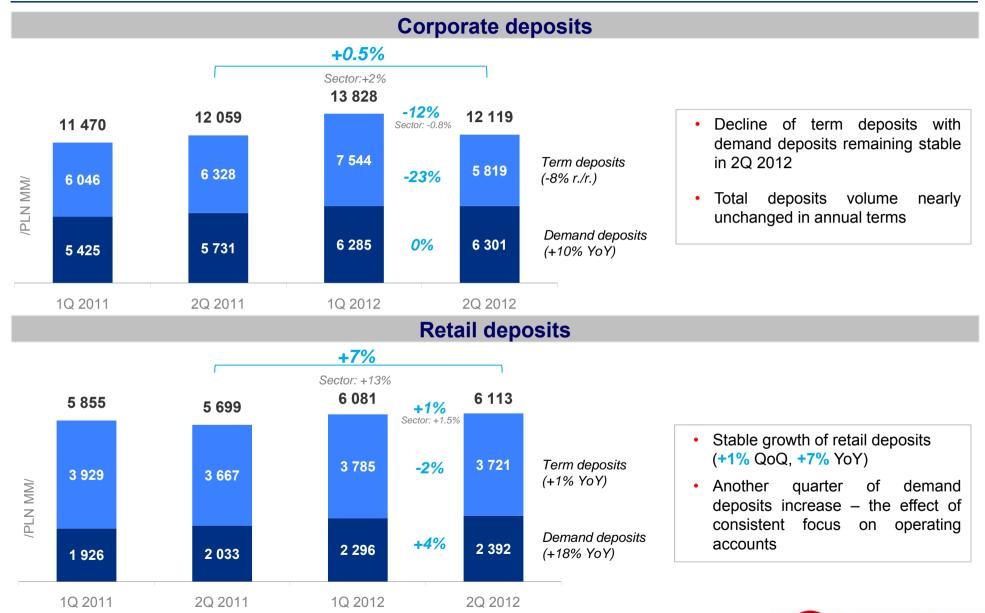
Retail loans



- Downward trend in retail loans stopped – growth by 2% QoQ
- Maintained double-digit growth of mortgage loans (+14% QoQ)

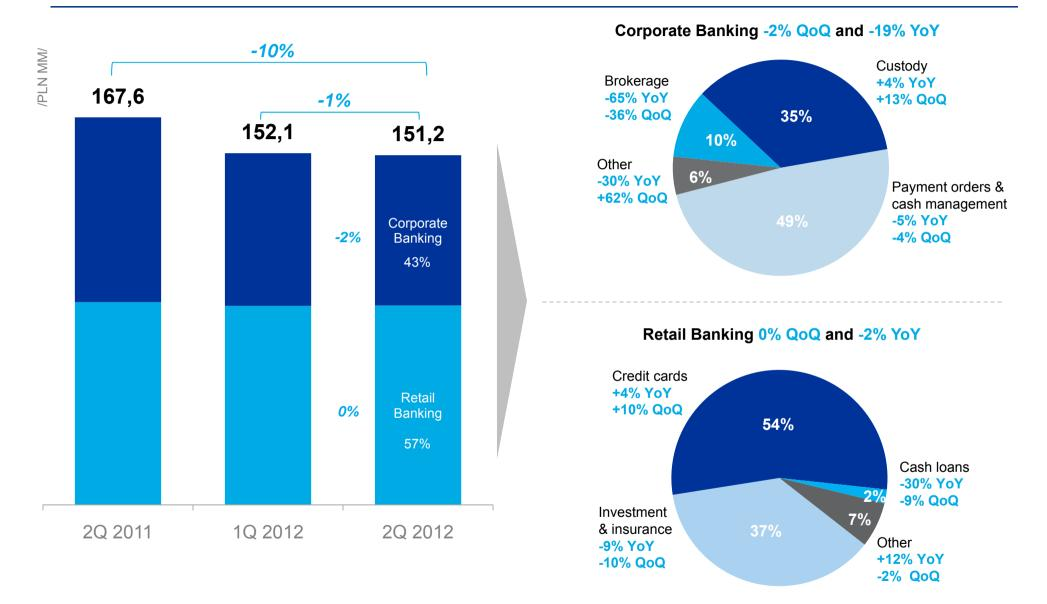


Deposits – focus on operating accounts



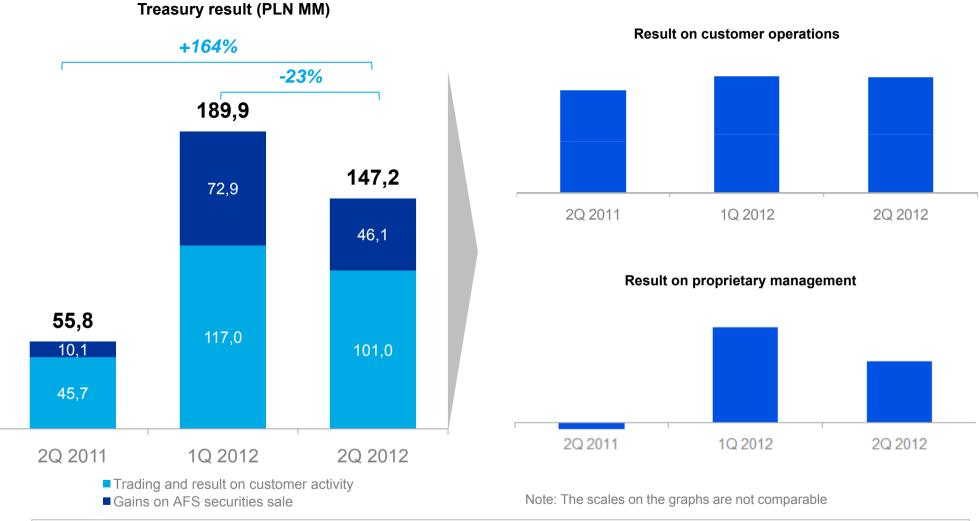


Net fee and commission income maintained at a stable level





Treasury result

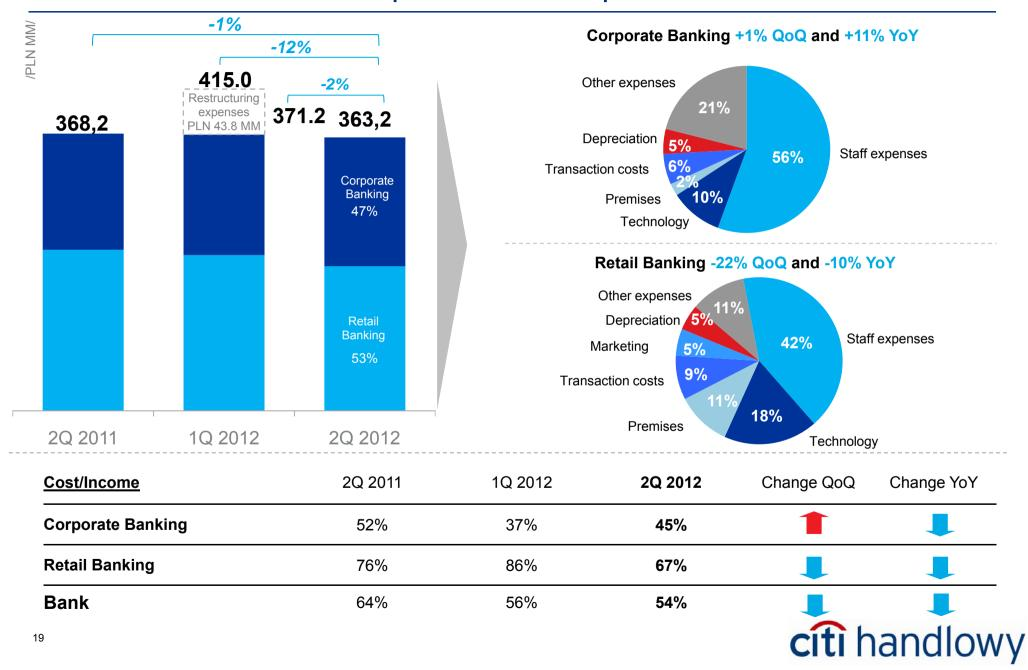


For the fourth year in a row the Bank placed ^{1st} in the **corporate FX trading category** in a ranking published by the prestigious **Euromoney** magazine

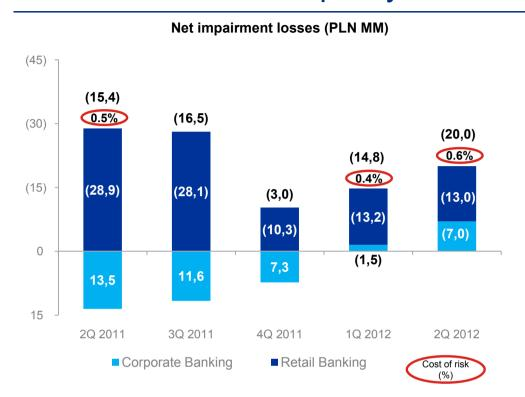


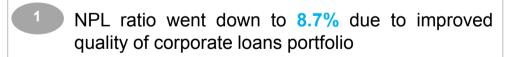


General administrative expenses and depreciation

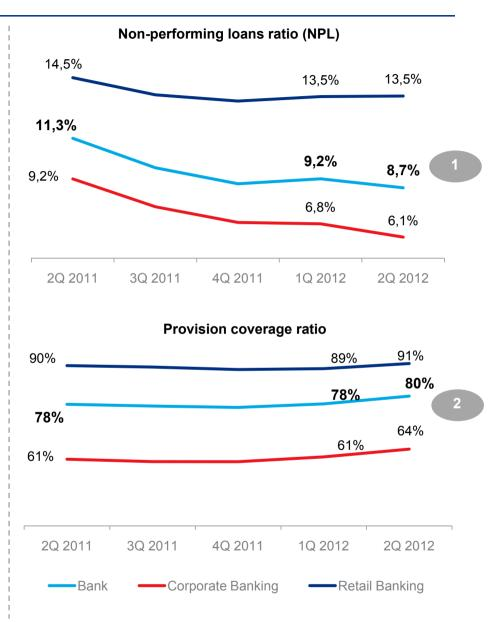


Consistent credit risk policy



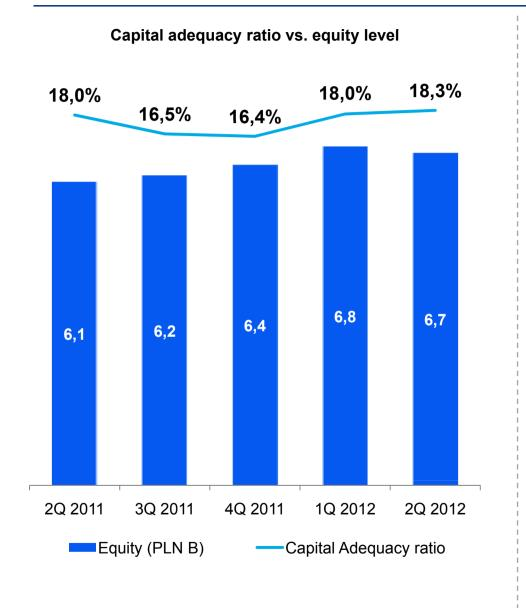


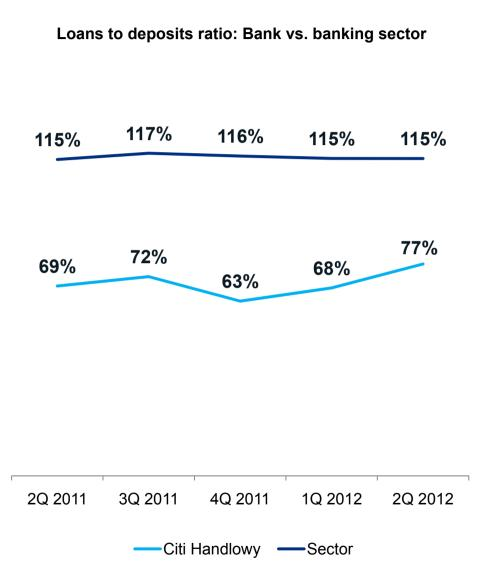
- Provision coverage ratio at a high level of 80%
- Cost of risk maintained at a low level 0.6% in 2Q 2012 vs. 0.4% in 1Q 2012 and 0.5% in 2Q 2011





Liquidity and capital adequacy – stable and safe position





Source: Data for sector based on the Polish Central Bank data.



Retail banking operational data

(in thousands)	2Q 2011	1Q 2012	2Q 2012	Change YoY	% change YoY
Current accounts including:	628	663	667	39	6.2%
Operating accounts	169	183	184	14	8.6%
Saving accounts	218	222	221	3	1.3%
Credit cards, including:	871	834	820	(52)	(5.9%)
Co-brand cards	484	477	471	(12)	(2.6%)
Debit cards including:	469	479	462	(6)	(1.4%)
PayPass cards	270	351	378	108	40.1%



Retail banking volumes

(PLN million)	1Q 2012	2Q 2012	Change QoQ	% change QoQ
Deposits	6,081	6,113	32	0.5%
Demand deposits	2,296	2,392	96	4.2%
Other deposits, including:	3,785	3,721	(64)	(1.7%)
Saving accounts	2,535	2,507	(28)	(1.1%)
Loans	5,090	5,176	86	1.7%
Credit cards	2,168	2,170	2	0.1%
Cash loans	2,177	2,165	(12)	(0.5%)
Mortgage loans	664	759	95	14.4%



Katarzyna Otko-Dąbrowska

Investor Relations Head

Katarzyna Tatara

Investor Relations Analyst

e-mail: katarzyna.otkodabrowska@citi.com

tel: +48 (22) 692 91 37

e-mail: katarzyna.tatara@citi.com

tel: +48 (22) 657 74 16

Bank Handlowy w Warszawie S.A. Senatorska 16 Street 00-923 Warsaw Poland

www.citihandlowy.pl RelacjeInwestorskie@citi.com

